



General

We have created our first KPI pages under the Dashboard Menu, these are available to Administrators and Office Managers.

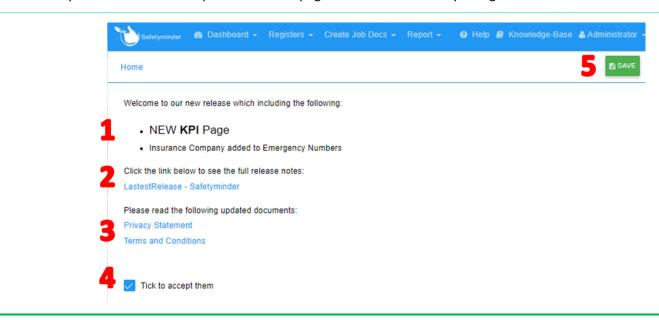


New Release Acknowledgement

When a new release of the software is made and you logon as the Administrator you will now see a new acknowledgment page with the following:

- 1. Summary of what is new or changed.
- 2. Link to the Latest Release Knowledge Base Article.
- 3. Links to our Privacy Statement and Terms & Conditions,
- 4. Tick to accept these
- 5. Click SAVE to continue.

NOTE: Use the browser back buttons to return to this screen after clicking on the links. If you don't tick the accept box then this page will show each time you logon.



Home / Report / Registers

Register for our free Webinar to learn all about the register reports.

Some new reports have been added for the following registers:

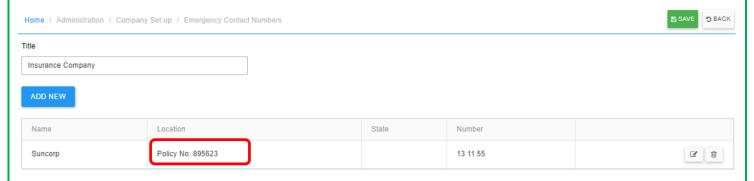
- Job Docs
- Training

The link below will show you have to edit and generate these reports.

Register Reports - Safetyminder

Home /Administration / Company Set up / Emergency Contact Numbers

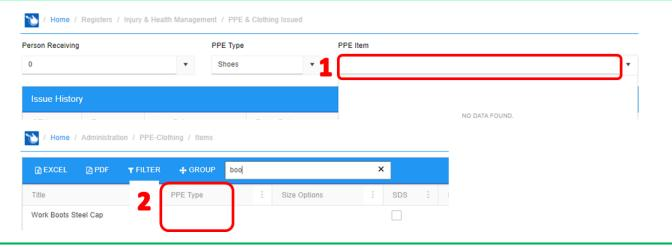
We've added a new default category for Insurance Companies. Use the location field to add a policy number if required. <u>Emergency Contact Numbers - Safetyminder</u> <u>Emergency Numbers - Mobile - Safetyminder</u>



Home /Registers / Injury & Health Management / PPE & Clothing Issued

When you are issuing PPE & Clothing to staff if:

- 1. PPE Item field is empty then you need to check
- 2. <u>Administration / PPE-Clothing / Items</u> to make sure you have either entered items for this PPE Type or assigned a PPE Type to the items entered.



NOTE

Remember to have your technicians download and install the new version from Google Play or Apple